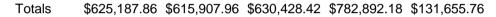
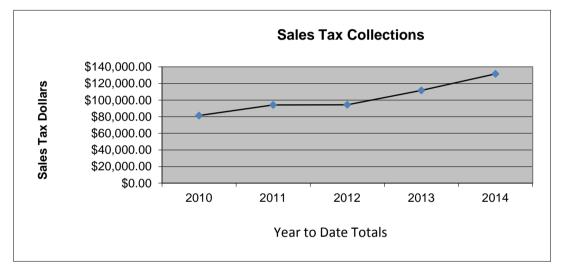
1st and 2nd Penny Sales Tax (General Fund)

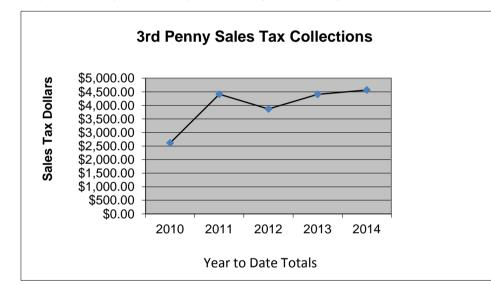
	2010	2011	2012	2013	2014
January February	\$45,278.15 \$36,100.40	\$50,427.23 \$43,755.06	\$50,783.07 \$43,613.20	\$59,463.81 \$52,201.61	\$72,763.27 \$58,892.49
March	\$45,646.57	\$45,581.71	\$41,850.89	\$55,011.22	<i>\\\</i> 00,002110
April	\$60,098.81	\$53,910.92	\$48,176.62	\$61,616.40	
May	\$45,624.61	\$47,877.51	\$46,688.73	\$62,692.58	
June	\$45,561.68	\$56,059.14	\$48,565.10	\$67,622.21	
July	\$69,654.93	\$60,068.68	\$57,255.22	\$70,381.86	
August	\$64,657.62	\$51,865.68	\$66,353.75	\$80,979.57	
September	\$53,240.31	\$57,439.64	\$59,339.98	\$68,341.65	
October	\$54,445.22	\$52,556.55	\$57,881.83	\$74,314.38	
November	\$55,900.44	\$48,364.72	\$55,067.25	\$68,630.13	
December	\$48,979.12	\$48,001.12	\$54,852.78	\$61,636.76	
YTD Total	\$81,378.55	\$94,182.29	\$94,396.27	\$111,665.42	\$131,655.76





3rd Penny Sales Tax (Additional Sales Tax Fund)

	2010	2011	2012	2013	2014
January	\$1,163.72	\$2,692.59	\$1,546.50	\$2,646.96	\$2,799.32
February	\$1,453.67	\$1,720.82	\$2,324.44	\$1,759.50	\$1,768.26
March	\$901.22	\$2,148.66	\$2,165.63	\$2,597.76	
April	\$1,568.76	\$1,861.01	\$679.92	\$2,385.70	
May	\$1,498.78	\$2,070.25	\$1,694.82	\$1,796.19	
June	\$2,620.00	\$1,433.68	\$2,059.08	\$2,760.60	
July	\$2,825.01	\$2,488.12	\$2,367.59	\$2,408.56	
August	\$2,031.00	\$1,956.27	\$2,545.54	\$2,556.49	
September	\$1,878.73	\$2,256.85	\$1,472.93	\$2,403.17	
October	\$1,317.38	\$1,650.96	\$2,665.99	\$2,176.61	
November	\$2,071.29	\$2,818.75	\$1,589.28	\$2,781.58	
December	\$2,207.51	\$1,648.63	\$2,175.83	\$2,172.42	
YTD	\$2,617.39	\$4,413.41	\$3,870.94	\$4,406.46	\$4,567.58



TOTALS \$21,537.07 \$24,746.59 \$23,287.55 \$28,445.54 \$4,567.58